

DISCLAIMER

This presentation has been prepared by Bowsprit Capital Corporation Limited, in its capacity as the manager of First Real Estate Investment Trust ("First REIT" and as manager of First REIT, the "Manager").

Investors have no right to request the Manager to redeem their Units while the Units are listed. It is intended that Unitholders may only deal in their Units through trading on the SGX-ST. Listing of the Units on the SGX-ST does not guarantee a liquid market for the Units.

The value of units in First REIT ("Units") and the income from them may fall as well as rise. Units are not obligations of, deposits in, or guaranteed by, the Manager or any of its affiliates. An investment in Units is subject to investment risks, including the possible loss of the principal amount invested.

This presentation may contain forward-looking statements that involve assumptions, risks and uncertainties based on the Manager's current view of future events. Actual future performance, outcomes and results may differ materially from those expressed in forward-looking statements as a result of risks, uncertainties and assumptions – representative examples include, without limitation, general economic and industry conditions, interest rate trends, cost of capital, capital availability, shifts in expected levels of property rental income, change in operating expenses, property expenses and government and public policy changes and continued availability of financing in the amounts and the terms necessary to support future business. You are cautioned not to place undue reliance on these forward-looking statements, which are based on the Manager's current view of future events.

The past performance of First REIT is not necessarily indicative of the future performance of First REIT.







- 1 Financial Highlights
- 2 DPU and Price Comparison
- 3 Capital Management
- 4 Portfolio Highlights
- **5** Growth Prospects

KEY HIGHLIGHTS

Expanded income streams from larger portfolio of properties boosted revenue and DPU

- Portfolio of 16 properties across Indonesia, Singapore & South Korea, with total assets-undermanagement at S\$1.17 billion
- Financial Performance

	2Q 2015	2Q 2014	Y-O-Y	1H 2015	1H 2014	Y-O-Y
Gross Revenue (S\$'m)	25.0	23.0	8.5%	49.7	45.5	9.3%
Net Property Income (S\$'m)	24.6	22.7	8.3%	48.9	44.9	8.8%
Distributable Income (S\$'m)	15.4	14.4	7.2%	30.7	28.6	7.3%
DPU (cents)	2.07	2.00	3.5%	4.13	3.99	3.5%

- 2Q 2015 revenue and earnings increased year-on-year due to contribution from Siloam Sriwijaya and other properties in Indonesia and Singapore
- Annualised DPU of 8.33 cents translates to distribution yield of 6.0%¹
- First REIT has a strong financial position with no refinancing needs until 2017
- Maintained **gearing below 35% limit** despite significant growth in portfolio value, distributable amount and DPU

¹ Based on closing price of \$\$1.39 on 30 Jun 2015



KEY FINANCIAL HIGHLIGHTS (S\$'000)

Acquired 8 new hospitals + 1 new integrated hospital & hotel in the last 5 years

Indonesia: Dec 2010

MRCCC

SHLC

Singapore: Mar 2011

 Divestment of Adam Road property

South Korea: Aug 2011

Sarang Hospital

Indonesia: Nov 2012MD Property

SHMK

Indonesia: May 2013

SHBLSHTS

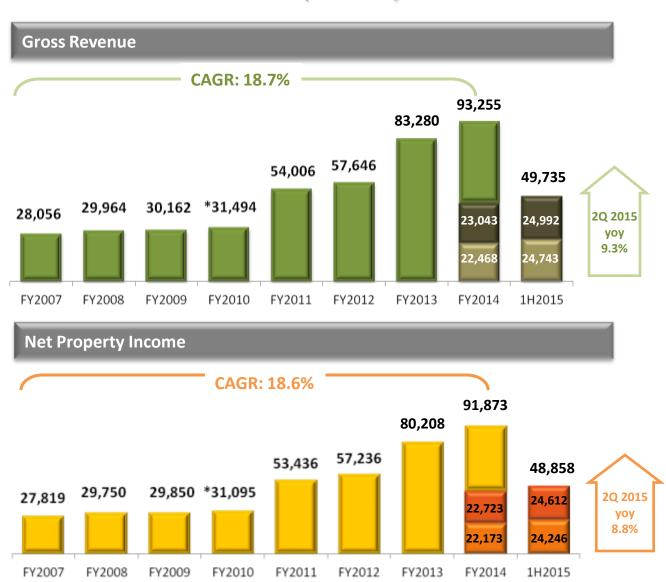
Indonesia: May 2014

SHPW

Indonesia: Dec 2014

SS

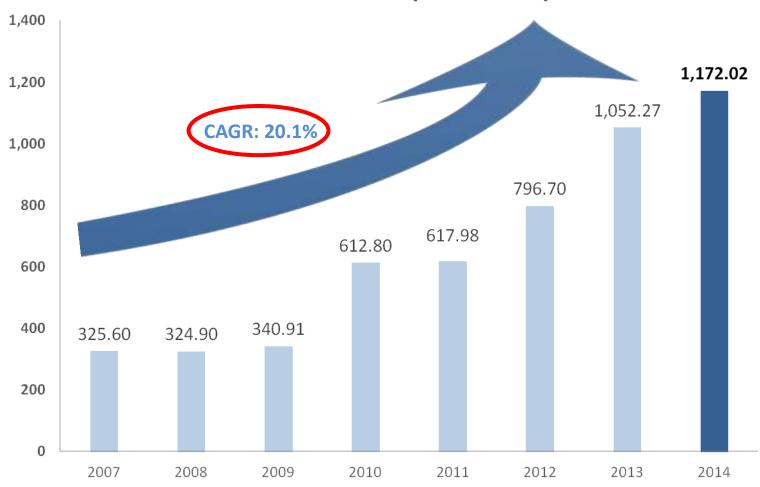




^{*}Includes deferred rental income from Adam Road property as at 31 December 2010, which was divested on 25 March 2011

GROWTH IN ASSET SIZE

ASSETS-UNDER-MANAGEMENT (S\$'million)





ACHIEVED S\$1 BILLION IN MARKET CAPITALISATION

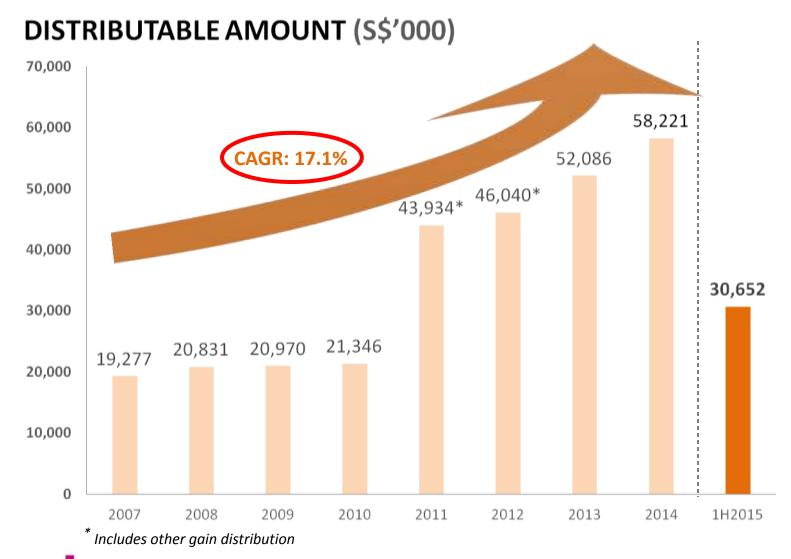
MARKET CAPITALISATION (S\$'million)




 $^{^{\}sharp}$ Based on closing price of S\$1.39 on 30 June 2015 and total number of units of 744,640,464



DISTRIBUTION INCOME ON THE UPTREND



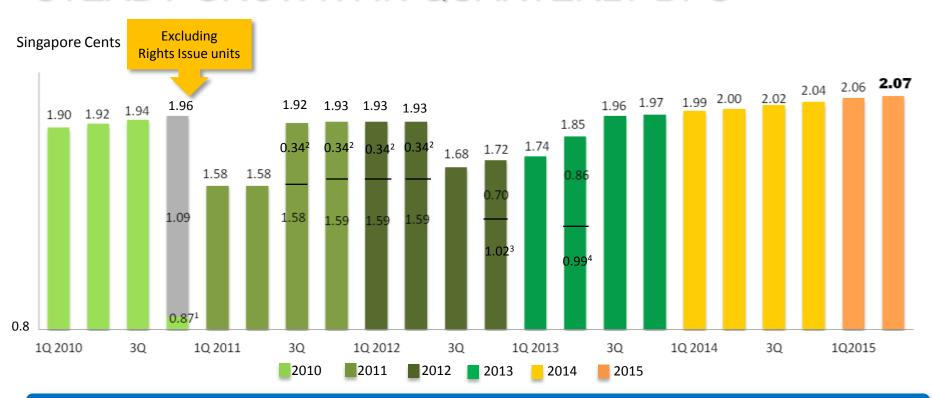






- 1 Financial Highlights
- 2 DPU and Price Comparison
- 3 Capital Management
- 4 Portfolio Highlights
- **5** Growth Prospects

STEADY GROWTH IN QUARTERLY DPU



- (1) Actual paid for FY 2010 and the distribution per unit in 4Q 2010 was based on the enlarged unit base as a result of the rights issue in December 2010
- (2) The other gain distribution ("other gain") is the gain on divestment of the Adam Road property recognised in 1Q 2011, and was paid in 3Q 2011, 4Q 2011, 1Q 2012 and 2Q 2012
- (3) The advance distribution of 1.02 cents per unit for the period from 1 Oct to 25 Nov 2012 was paid on 26 Dec 2012 and calculated based on applicable number of units in issue as at 25 Nov 2012
- (4) The advance distribution of 0.99 cents per unit for the period from 1 Apr to 21 May 2013 was paid on 26 Jun 2013 and calculated based on applicable number of units in issue as at 21 May 2013



STRONG CASH DISTRIBUTION MODEL

First REIT has maintained a payout policy of 100% of taxable income since listing in Dec 2006

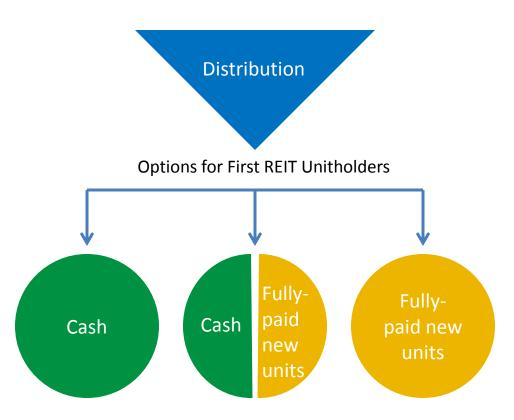
Period	1 April 2015 to 30 June 2015
Distribution Per Unit	2.07¢
- Taxable	0.07¢
- Tax-Exempt	1.09¢
- Capital	0.91¢

Distribution Time Table	
Last trading day quoted on a "cum" distribution basis	23 July 2015
Ex-dividend date	24 July 2015
Book Closure Date	28 July 2015 at 5.00 pm
Announcement of Issue Price for DRP Units	28 July 2015
Submission of DRP Notice of Election and Tax Declaration Forms	17 August 2015 at 5.00 pm
Distribution Payment Date	28 August 2015
Listing of DRP Units	28 August 2015



DISTRIBUTION REINVESTMENT PLAN

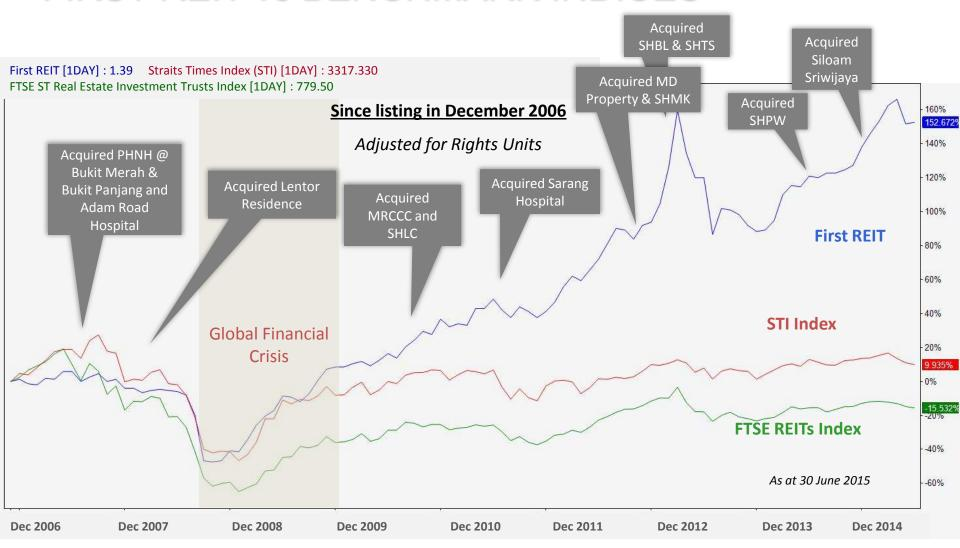




- Unitholders will be able to increase their unitholdings in First REIT without incurring brokerage fees, stamp duties (if any), and other related costs
- The issue of new Units in lieu of cash distributions will serve to enlarge First REIT's capital base
- The cash retained thereof will strengthen First REIT's working capital to fund future growth and expansion

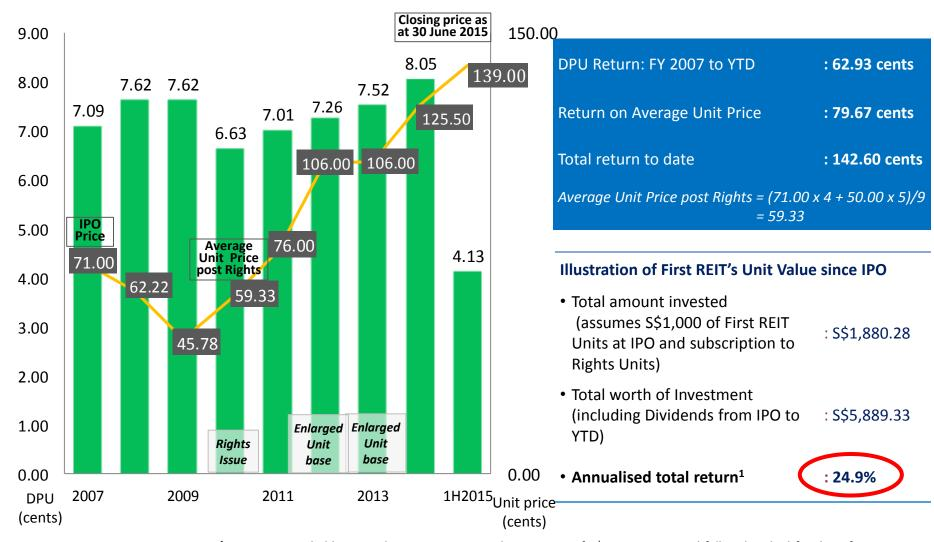


FIRST REIT vs BENCHMARK INDICES






% OF TOTAL RETURN - YTD & ANNUALISED





Assumes Unitholder owned First REIT Units at the IPO price of \$\$0.71 per unit and fully subscribed for the 5-for-4 Rights Issue at \$\$0.50 per unit in 2010. The annualised total return will vary for investors who purchased Units in the secondary market at a market price that differs from the IPO price of \$\$0.71 per unit and/or who did not fully subscribe for the 5-for-4 rights issue in 2010.





- 1 Financial Highlights
- 2 DPU and Price Comparison
- 3 Capital Management
- 4 Portfolio Highlights
- **5** Growth Prospects

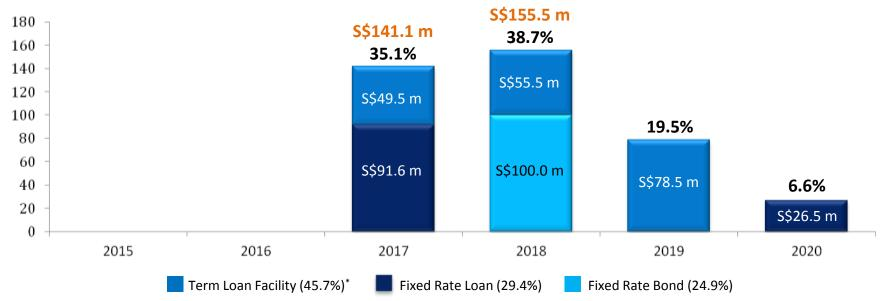
ALL S\$ LOANS ARE ON FIXED RATE BASIS

To mitigate the impact of interest rate fluctuations, 95.3% of First REIT's debt is on a fixed rate basis

	As at 30 Jun 2015	As at 31 Dec 2014
Total Debt ⁽¹⁾	S\$401.6 million	S\$401.3 million
Gearing Ratio	32.9%	33.1%
(1) before transaction costs	- 1	

Debt Maturity Profile

S\$ Millions



^{*} Term loan amount of \$\$164.8 million is hedged using interest rate swap as at 15 January 2015




- First REIT has no refinancing needs until 2017
- Borrowings are secured by investment properties (except SHS, SS and Sarang Hospital)

HEALTHY BALANCE SHEET WITH STRONG FINANCIAL POSITION

S\$'000	As at 30 Jun 2015	As at 31 Dec 2014
ASSETS		
Non-current	1,173,220	1,172,610
Current	48,407	39,775
Total	1,221,627	1,212,385
LIABILITIES		
Non-current	425,918	399,193
Current	36,609	68,242
Total	462,527	467,435
Unitholders' Funds	759,100	744,950
NAV/unit	101.94¢	101.81¢

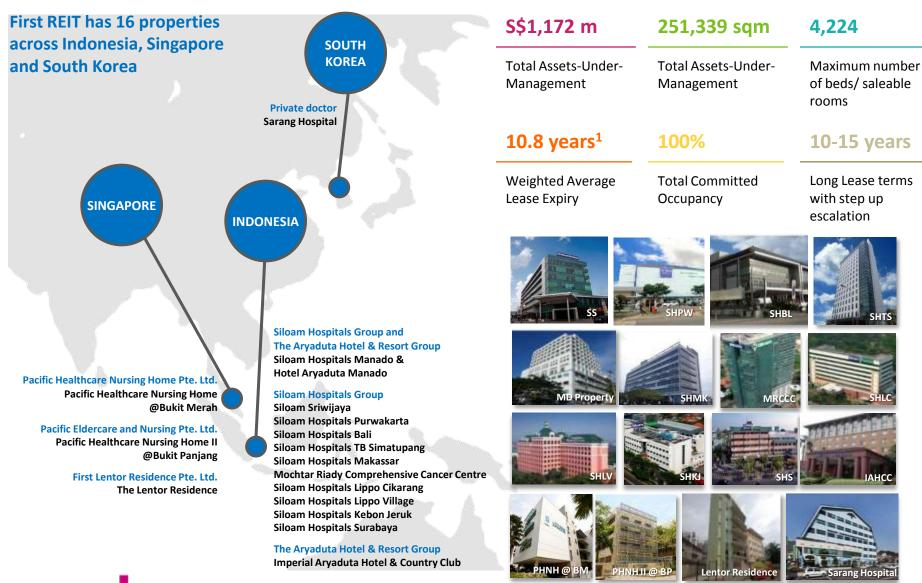






- 1 Financial Highlights
- 2 DPU and Price Comparison
- 3 Capital Management
- 4 Portfolio Highlights
- **5** Growth Prospects

CURRENT PORTFOLIO: 16 PROPERTIES ACROSS 3 REGIONS





PORTFOLIO VALUATION SINCE IPO

	Valuation since IPO (S\$m)									
Property	2006	2007	2008	2009	2010	2011	2012	2013	2014	%
Indonesia										
Siloam Hospitals Lippo Village	132.5	139.0	138.5	146.8	147.3	153.8	158.1	158.2	162.1	13.8%
Siloam Hospitals Kebon Jeruk	71.2	75.1	74.1	81.2	82.0	85.9	88.4	90.3	91.9	7.8%
Siloam Hospitals Surabaya	23.6	25.8	26.2	27.4	29.7	30.9	31.7	32.6	33.2	2.8%
Imperial Aryaduta Hotel & Country Club	29.8	31.8	32.2	30.9	34.1	35.5	36.4	38.7	42.1	3.6%
Mochtar Riady Comprehensive Cancer Centre	-	-	-	-	216.0	217.5	223.3	240.1	253.2	21.6%
Siloam Hospitals Lippo Cikarang	-	-	-	-	41.3	41.3	42.9	45.4	46.0	3.9%
Siloam Hospitals Manado & Hotel Aryaduta Manado	-	-	-	-	-	-	96.5	100.2	104.2	8.9%
Siloam Hospitals Makassar	-	-	-	-	-	-	66.8	70.5	72.3	6.2%
Siloam Hospitals Bali	-	-	-	-	-	-	-	117.1	121.6	10.4%
Siloam Hospitals TB Simatupang	-	-	-	-	-	-	-	112.1	116.5	9.9%
Siloam Hospitals Purwakarta	-	-	-	-	-	-	-	-	38.1	3.3%
Siloam Sriwijaya	-	-	-	-	-	-	-	-	43.8 ⁽¹⁾	3.7%
Subtotal	<u>257.1</u>	<u>271.7</u>	<u>271.0</u>	286.3	<u>550.4</u>	<u>564.9</u>	<u>744.1</u>	1,005.2	<u>1,125.0</u>	<u>96.0%</u>
Singapore										
Pacific Healthcare Nursing Home @ Bukit Merah	-	12.6	12.0	11.4	11.1	11.0	10.8	10.7	10.5	0.9%
Pacific Healthcare Nursing Home II @ Bukit Panjang	-	11.5	11.4	11.1	11.0	11.0	10.7	10.8	10.6	0.9%
The Lentor Residence	-	13.1	13.0	12.5	12.1	14.0	16.8	17.6	17.6	1.5%
Subtotal	-	<u>37.2</u>	<u>36.4</u>	<u>35.0</u>	<u>34.2</u>	<u>36.0</u>	<u>38.3</u>	<u>39.1</u>	<u>38.7</u>	<u>3.3%</u>
South Korea Sarang Hospital	-	-	_	_	_	17.1 ⁽²⁾	14.3 ⁽²⁾	8.0 ⁽²⁾	8.3 ⁽²⁾	0.7%
Grand Total	<u>257.1</u>	308.9	307.4	321.3	<u>584.6</u>	618.0	796.7	1,052.3	1,172.0	100%



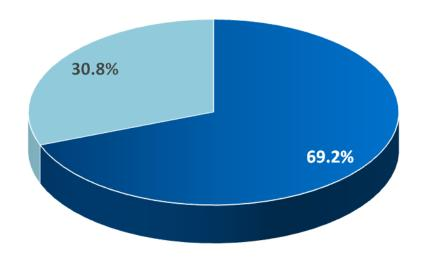
 $^{^{(1)}}$ Based on the valuation by Winarta & Rekan in association with Jones Lang LaSalle, appraised as at 1 October 2014

⁽²⁾ Based on the exchange rate of US\$1=S\$1.2940 (as at 28 December 2011), US\$1=S\$1.2224 (as at 31 December 2012), US\$1=S\$1.2645 (as at 31 December 2013), US\$1=S\$1.3214 (as at 31 December 2014)

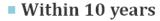
WEIGHTED AVERAGE LEASE EXPIRY OF 10.8 YEARS

Master Lease	Expiry
Sarang Hospital	Aug 2021
Siloam Hospitals Lippo Village	Dec 2021
Siloam Hospitals Kebon Jeruk	Dec 2021
Siloam Hospitals Surabaya	Dec 2021
Imperial Aryaduta Hotel & Country Club	Dec 2021
Mochtar Riady Comprehensive Cancer Centre	Dec 2025
Siloam Hospitals Lippo Cikarang	Dec 2025
Pacific Healthcare Nursing Home @ Bukit Merah	Apr 2027
Pacific Healthcare Nursing Home II @ Bukit Panjang	Apr 2027
The Lentor Residence	Jun 2027
Siloam Hospitals Manado & Hotel Aryaduta Manado	Nov 2027
Siloam Hospitals Makassar	Nov 2027
Siloam Hospitals Bali	May 2028
Siloam Hospitals TB Simatupang	May 2028
Siloam Hospitals Purwakarta	May 2029
Siloam Sriwijaya	Dec 2029











LEASE STRUCTURES ENSURE CONSISTENT RETURNS

Stable, long-term master leases: 10 – 15 years per property

Indonesia and Singapore properties' rental: SGD

Forex volatility is mitigated by pegging base rent to SGD

South Korea property rental: USD

Resilient rental structure in place

Indonesia

- Fixed base rental
- Annual base rental escalation (2x percentage increase of Singapore CPI, capped at 2%)
- Additional variable rental growth component as a function of total gross revenue of Indonesian assets

Singapore | South Korea

- Fixed base rental
- Annual increment of 2%

Triple-Net Leases

During the term of each of the Master Lease Agreements, the Master Lessee will bear all operating costs relating to the Properties, including:-

- Maintenance
- Certain taxes
- Insurance







- 1 Financial Highlights
- 2 DPU and Price Comparison
- 3 Capital Management
- 4 Portfolio Highlights
- **5** Growth Prospects

CONTINUE ACQUISITION OF YIELD ACCRETIVE ASSETS

First REIT's potential pipeline for future acquisitions and AEIs

Strong sponsor in Indonesia with healthy pipeline

- ▶ Right of First Refusal to LK's healthcare properties
- LK has 20 hospitals under Siloam Hospitals network
- ▶ 46 hospitals in the pipeline
- Nationally and internationally accredited
- ▶ Transformational hospital group scale-up to US\$3.5 billion in 5 years
- ▶ Other pipeline properties:
 - Siloam Hospitals Bandung, West Java
 - Siloam Hospitals Semarang, Central Java
 - Siloam Hospitals Kendari, South East Sulawesi
 - Siloam Hospitals Pluit, North Jakarta
 - Siloam Hospitals Kemang, South Jakarta
 - Siloam Hospitals Cempaka Putih, Central Jakarta
 - BIMC Hospital Kuta, Bali⁽¹⁾
 - BIMC Hospital Nusa Dua, Bali(1)

Potential Asset Enhancement Initiatives (AEIs)

- Siloam Hospitals Surabaya (SHS), East Java
- Siloam Hospitals Lippo Cikarang (SHLC), East Jakarta
- Siloam Hospitals Kebon Jeruk (SHKJ), West Jakarta
- ▶ Imperial Aryaduta Hotel & Country Club (IAHCC), Lippo Village **Tangerang**
- Singapore & Other **Markets**

Indonesia

- Nursing homes
- ▶ Other quality and yield-accretive healthcare-related assets in Asia

Pipeline properties

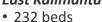
Siloam Hospitals Siloam Hospitals Balikpapan

Jambi

Siloam Hospitals Asri



East Kalimantan





East Sumatra • 100 beds



South Jakarta



Siloam Hospitals Siloam Hospitals Medan

Kupang

Siloam Hospitals Yogyakarta



North Sumatra • 350 beds



East Nusa Tenggara

• 405 beds



Central Java



OPTIONS FOR FUTURE DEBT & EQUITY

Debt

- Secured Term Loans
- Medium Term Notes (MTN)
- Bonds



Equity

- Private Placement
- Payment to Vendor
- Perpetual
- Distribution Reinvestment Plan





APPENDICES





1 Property Details

FIRST REIT PROPERTY: INDONESIA



Siloam Sriwijaya



Siloam Hospitals Purwakarta



Siloam Hospitals Bali



Siloam Hospitals TB Simatupang

Туре	Hospital	Hospital	Hospital	Hospital
Centre of Excellence	Emergency, Trauma	Emergency, Trauma	Trauma, Orthopaedics, Cardiology	Trauma, Cardiology, Oncology, Neuroscience
Land Area		7,990 sqm	9,025 sqm	2,489 sqm
Gross Floor Area	15,709 sqm ⁽¹⁾	8,254 sqm	20,958 sqm	18,605 sqm
Purchase Price	S\$39.16 m	S\$31.0 m	S\$97.3 m	\$\$93.1 m
Appraised Value	S\$43.79 m ⁽²⁾	S\$38.1 m	S\$121.6 m	S\$116.5 m
Max no. of Beds / Saleable rooms	347	203	295	271
Year of Building Completion	2012	2005 & 2008	2012	2013
Lease Commencement Date	29 December 2014	28 May 2014	13 May 2013	22 May 2013
Lease Terms	15 years with option to renew for 15 years	15 years with option to renew for 15 years	15 years with option to renew for 15 years	15 years with option to renew for 15 years
Lease Expiry Date	28 December 2029	27 May 2029	12 May 2028	21 May 2028



⁽¹⁾ The strata floor area of Siloam Sriwijaya is 15,709 sqm

⁽²⁾ Appraised as at 1 October 2014 by KJPP Winarta & Rekan in association with Jones Lang LaSalle

FIRST REIT PROPERTY: INDONESIA



Siloam Hospitals Manado and Hotel Aryaduta Manado



Siloam Hospitals Makassar



Mochtar Riady Comprehensive Cancer Centre



Siloam Hospitals Lippo Cikarang

Туре	Integrated Hospital & Hotel	Hospital	Hospital	Hospital
Centre of Excellence	Trauma	Trauma, Cardiology	Oncology Digestive Unit	Urology, Internal Medicine, Trauma
Land Area	5,518 sqm	3,963 sqm	4,145 sqm	9,900 sqm
Gross Floor Area	36,051 sqm	14,307 sqm	37,933 sqm	11,125 sqm
Purchase Price	S\$83.6 m	S\$59.3 m	S\$170.5 m	S\$35.0 m
Appraised Value	S\$104.2 m	S\$72.3 m	S\$253.2 m	S\$46.0 m
Max no. of Beds / Saleable rooms	224 beds / 200 rooms	416	375	126
Year of Building Completion	2011	2012	2010	2002
Lease Commencement Date	30 Nov 2012	30 Nov 2012	30 Dec 2010	31 Dec 2010
Lease Terms	15 years with option to renew for 15 years	15 years with option to renew for 15 years	15 years with option to renew for 15 years	15 years with option to renew for 15 years
Lease Expiry Date	29 Nov 2027	29 Nov 2027	29 Dec 2025	30 Dec 2025



FIRST REIT PROPERTY: INDONESIA



Siloam Hospitals Lippo Village



Siloam Hospitals Kebon Jeruk



Siloam Hospitals Surabaya



Imperial Aryaduta Hotel & Country Club

Туре	Hospital	Hospital	Hospital	Hotel & Country Club
Centre of Excellence	Neuroscience, Cardiology	Urology centre, Orthopaedics	Fertility services, Stroke centre	
Land Area	17,442 sqm	11,420 sqm	6,862 sqm	54,410 sqm
Gross Floor Area	27,284 sqm	18,316 sqm	9,227 sqm	17,427 sqm
Purchase Price	S\$94.3 m	S\$50.6 m	S\$16.8 m	S\$21.2 m
Appraised Value	S\$162.1 m	S\$91.9 m	S\$33.2 m	S\$42.1 m
Max no. of Beds / Saleable rooms	260	201	160	197
Year of Building Completion	1995	1991	1977	1994
Lease Commencement Date	11 Dec 2006	11 Dec 2006	11 Dec 2006	11 Dec 2006
Lease Terms	15 years with option to renew for 15 years	15 years with option to renew for 15 years	15 years with option to renew for 15 years	15 years with option to renew for 15 years
Lease Expiry Date	10 Dec 2021	10 Dec 2021	10 Dec 2021	10 Dec 2021



FIRST REIT PROPERTY: SINGAPORE & SOUTH KOREA



Pacific Healthcare Nursing Home @ Bukit Merah



Pacific Healthcare Nursing Home II @ Bukit Panjang



The Lentor Residence



Sarang Hospital

Туре	Nursing Home	Nursing Home	Nursing Home	Hospital
Land Area	1,984 sqm	2,000 sqm	2,486 sqm	2,142 sqm
Gross Floor Area	3,593 sqm	3,563 sqm	4,005 sqm	4,982 sqm
Purchase Price	S\$11.8 m	S\$11.5 m	S\$12.8 m	US\$13.0 m
Appraised Value	S\$10.5 m	S\$10.6 m	S\$17.6 m	US\$6.3 m
Max no. of Beds / Saleable rooms	259	265	208	217
Year of Building Completion	2004	2006	1999 & 2013 (new extension building)	2010
Lease Commencement Date	11 Apr 2007	11 Apr 2007	8 June 2007	5 Aug 2011
Lease Terms	10 years with option to renew for 10 years (Tenant has exercised the option)	10 years with option to renew for 10 years (Tenant has exercised the option)	10 years with option to renew for 10 years (Tenant has exercised the option)	10 years with option to renew for 10 years
Lease Expiry Date	10 Apr 2027	10 Apr 2027	7 June 2027	4 Aug 2021

